





SQUATPAK 25

DESIGNED FOR UTV AND SIDE-BY-SIDE VEHICLES.





BOOM OPTIONS

THESE "PLUG AND PLAY" TOWBAR BOOM OPTIONS ARE DESIGNED FOR THE SQUATPAK 250 TO PROVIDE A COMPLETE SPRAYING SOLUTION.

















1.5L PRESSURE SPRAYER

Maximum pressure 2 Bar/30psi. Adjustable nozzle. Ergonomic handle with lockable on/off button. Pressure relief valve



8L PORTABLE SPRAYER

Maximum operating pressure: 3 Bar/45psi. 660mm fibreglass lance and adjustable poly nozzle. Convenient on/off trigger lock.



15L BACKPACK SPRAYER

Supplied with flat fan nozzle for precision spraying and adjustable nozzle for distance spraying or cone spraying. Piston pump for left or right-handed operation.







PROGRADE RANGE

EXPERIENCE THE PROGRADE DIFFERENCE. THE PREFERRED CHOICE FOR LANDSCAPERS, FARMERS, PEST CONTROL PROFESSIONALS AND HOMEOWNERS.

RECHARGEABLE PUMP

190714 (PICTURED)

MANUAL PUMP

15L BACKPACK SPRAYERS

Available in rechargeable and manual pump models Stainless steel spray lance with lockable professional trigger

Padded shoulder straps for comfort

Includes 6 unique nozzles for various applications









RECHARGEABLE SPRAYERS









382-076



T-BOOM

Twin nozzles. Approximately 80cm spray swath.

BOOMLESS NOZZLE KIT Suits SP25-TR3.

REPLACEMENT BATTERY

Suits all Silvan S-Power rechargeable sprayers.



Helps reduce excess spray drift and improves spraying efficiency.





REDLINE SPRAYERS

THE MOST FEATURE PACKED ECONOMICAL 12V SPRAYER IN AUSTRALIA. IDEAL FOR WEED CONTROL. SPOT AND FENCE LINE SPRAYING IN SMALL TO MEDIUM ACREAGE **APPLICATIONS**




REDLINE SPRAYERS

25L & 55L - 2.6L/min, 50psi pump. 100L - 5.3L/min, 60psi pump

Trigger jet spray gun with adjustable spray nozzle, 450mm lance and 6m delivery hose. Mounted on/off switch. Convenient spray shield to reduce spray drift and chemical measuring jug included.







HIGH FLOW & MOTORISED

DELIVER A HIGHER VOLUME FASTER. REDUCING TIME AND EFFORT OVER LARGER AREAS



200L HIGH FLOW TRUKPAK SPRAYERS

14 L/min. 60psi pump. Fitted with a pressure regulator. Varijet spray gun



1060 L x 940 W mm

400L SQUATPAK SPRAYER

14 L/min, 60psi pump. Fitted with a pressure regulator and spare outlet for boom. 30m manual hose reel & Jetpro spray gun



400L MODEL



1060 L x 940 W mm

MOTORISED SQUATPAK PROFESSIONAL SPRAYERS

Honda GX120 engine and 18.5 L/min. 20 Bar diaphragm pump. 30m manual hose reel & Atomiser spray gun





300L SQUATPAK

1060 L x 940 W mm

400L SQUATPAK

1060 L x 940 W mm



SMOOTHFLO SPOTPAK SPRAYERS

7 L/min, 120psi pump. Spotjet spray gun with adjustable spray nozzle,

450mm lance and 6m delivery hose. Available in 50L, 100L, 200L

100L SPOTPAK

800 L x 475 W mm

50L MODEL \$660 SP50-S7 200L MODEL \$950 SP200-S7

SMOOTHFLO SQUATPAK SPRAYERS

7 L/min, 120psi pump. 30m manual hose reel

300L Model: Atomiser spray gun

400L Model: PA spray gun with 500mm stainless steel extension lance



GENERAL PURPOSE BOOM






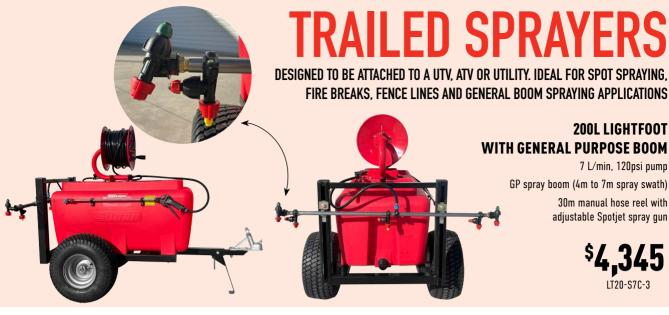






REMOTE CONTROL SPRAYERS







200L 12V LIGHTFOOT WITH 4m CROSSFOLD BOOM

14 L/min, 60psi pump. Fitted with a pressure regulator. 30m manual hose reel & Varijet spray gun.



300L 12V LIGHTFOOT WITH 4m CROSSFOLD BOOM

20L/min, 60psi 12V pump. Fitted with a pressure regulator. 30m hose reel & Atomiser spray gun



300L MOTORISED LIGHTFOOT WITH 4m CROSSFOLD BOOM

Honda GX120 engine and 18.5 L/min, 20 Bar diaphragm pump. 15m retractable hose reel & Atomiser spray gun











4M GENERAL PURPOSE TOWBAR BOOM

Suits 5-10 L/min pump, max 60 psi. Independent nozzle adjustment.

TOWBAR BOOMLESS NOZZLE

RP1-34: suits 5 - 10 L/min pump, max 60 psi Maximum spray width - 6.7m (double-side)

RP1-37: suits 14 L/min or greater pumps, max 60 psi

Maximum spray width - 15.2m (double-side) MEDIUM FLOW HIGH FLOW

3 POINT LINKAGE BOOMLESS NOZZLE KIT

Designed for 3 point linkage sprayers. Galvanised steel mounting frame included.





FENCE LINE KIT - TWIN PACK

Suits 1/2" M & F threaded spray bars. Adjustable 360 degrees.



4M TOWBAR CROSSFOLD BOOM

Suits 14 L/min or greater pumps, max 60 psi



TOWBAR TWIN BOOMLESS NOZZLE

Suits 18.5 L/min or greater pumps, max 60 psi Maximum spray width - 7.4m (double-side)



HIGH FLOW BRASS BOOMLESS NOZZLE

Spray width up to 19m. Suits 25 L/min or greater pumps, max 60 psi



TPL BOOMLESS NOZZLE

Suits 25 - 40 L/min pump, max 60 psi. Maximum spray width 9.6m (double-side) 4.8m (single-side)



CROSSFOLD BOOMS - 3M & 4M

Suits 10 - 20 L/min pump, max 60 psi



PAK BOOMS - 2, 3, 4 METRES

2m boom suits 2 - 5 L/min pump, max 60 psi 3 & 4m boom suits 5 - 10 L/min pump, max 60 psi



ATV BOOMLESS NOZZLE KIT

Suits 18.5 L/min or greater pumps, max 60 psi. Maximum spray width 7.4m (double-side) 3.7m (single-side)



BRASS BOOMLESS NOZZLE KIT

Single or double sided swath



RETRACTABLE HOSE REELS

Available in 10m or 15m. Spring rewind with multi-position latching. Swiveling steel mount bracket for flexible mounting

10m RETRACTABLE

180L01008A

15m RETRACTABLE

180J1510A

30m MANUAL HOSE REEL

Powder coated metal construction. Lockable hub with locking pin.







SILVAN PAK PUMP

2.6L/min open flow, 3.3 Bar/50psi



SILVAN PAK PUMP

5.3L/min open flow, 4 Bar/60psi



SILVAN PAK PUMP

12.5L/min open flow, 3 Bar/45psi



SHURFLO 8000 PUMP

6.8L/min open flow, 4 Bar/60psi



AQUATEC SMOOTHFLO PUMP

7L/min open flow, 8 Bar/120psi



AQUATEC MEDIUM CAPACITY

14L/min open flow, 4 Bar/60psi max



AQUATEC HIGH CAPACITY

20L/min open flow, 4 Bar/60psi max



SHURFLO 2088 PUMP

11.3L/min open flow, 3 Bar/45psi max



400

SILVAN 60/20 PTO PUMP

58L/min open flow 20 Bar/290psi







SILVAN 75/20 PTO PUMP

67L/min open flow, 20 Bar/290psi



SILVAN 130/20 PTO PUMP

130L/min open flow, 20 Bar/290psi





PUMP SERVICE KITS

Our service kits have everything you need to service your pump or control valve in one convenient package, making regular maintenance or running repairs much more simple. Silvan all-in-one service kits are the most economical way to purchase the parts required. They will also prove invaluable for those emergency on the spot repairs.





BACKPACK SPRAY GUNS - SUITS ALL BRANDS


TRIGGER SPRAY GUN

Replacement gun for Redline sprayers.

551 REDI INF 1001 REDI INF

EXTENDABLE LANCE GUN

Aluminium lance extends from 780mm to 1150mm.



PISTOL GRIP SPRAY GUNS - SUITS 12V, PTO, MOTORISED

SILVAN JETPRO SPRAY GUN

Adjustable spray pattern with lockable trigger.



VARIJET MKII SPRAY GUN

Adjustable spray with rotating gun barrel.



SILVAN ATOMISER SPRAY GUN

Adjustable spray pattern. Ultra fine mist suitable for hothouses.



TURBO 400 SPRAY GUN

TRIAM 44 SPRAY GUN

lockable trigger.

Adjustable spray pattern with

Adjustable spray pattern. Ultra fine mist suitable for hothouses.



1/2" BSPT HOSE SWIVEL

Thread size 1/2" BSPT male/ female





EXTENSION LANCE SPRAY GUNS - SUITS 12V, PTO, MOTORISED

SPOTJET SPRAY GUN

500mm stainless steel lance with adjustable nozzle.



PA SPRAY GUN


500mm stainless steel lance. Supplied with flat fan & cone nozzles.





GE057 SPRAY GUN

500mm stainless steel lance with adjustable nozzle.



TRIGJET SPRAY GUNS

150mm or 500mm stainless steel with adjustable nozzle.















LARGE STEEL MESH CART

Robust powder coated hammertone steel frame. Durable 200kg load steel mesh tray. Large pneumatic wheels on steel rims. Easily converts from push to tow handle. DIY assembly.



235L POLY TRAY CART

Converts to push along cart with dolly wheel. Attaches to ride-on mowers. DIY assembly.

STEEL MESH DUMP CART

Heavy duty tray with powder coated steel frame and mesh base. Quick release tipper latch with removeable rear gate, front and side extensions. 300kg capacity. DIY assembly.











HILLSIDE FOLDING KNIFE

33mm, 35mm & 55mm blades.

MANUAL GREASE GUN

5000 PSI max pressure rating.

5W SOLAR PANEL

Keep batteries charged on tractors, ATVs, and mowers. WIRELESS CHARGING **LED WORK LIGHT**

RECHARGEABLE MOTION SENSING LIGHT







DIESEL TRANSFER

AS PIONEERS IN DIESEL TRANSFER TECHNOLOGY, WE HAVE SET THE STANDARD FOR EFFICIENCY, RELIABILITY, AND INNOVATION. TRUST THE EXPERTS IN FUEL HANDLING



CHECK OUT THE EVOLUTION OF SELECTA DIESEL

DIESELCUSE

Lockable cover that provides security and protects the pump. Water filter. Tank level indicator. 4m of delivery hose and auto shut-off gun. Forklift pockets (use when tank is empty). Recesses in the tank for securing the load. Moulded carry handles.



NEW water filter assists in reducing damage to your engine

\$1,599

820 L x 620 W x 670 H mm

\$1,750

930 L x 750 W x 770 H mm

450L MODEL

CUUCYEU-8

1130 L x 820 W x 830 H mm







100L DIESEL CADDY

12V model - 15L/min flow. Flat free PU wheels 245mm. Hook to store the delivery hose. 2m delivery hose, manual aluminium trigger



300L DIESELPOWER UNIT

12V DieselPower pump. 40L/min open flow. Baffled tank. Low profile design. Deep tie down locating channels

for straps mounting.



200L SELECTA BLUE TRANSFER UNIT

Designed for the storage and transfer of AUS32 solution. 35L/min open flow self-priming pump



1030 L x 580 W mm











SELECTA DIGITAL DIESEL METER KIT





AUTO SHUT OFF GUN

This gun is featured on DieselCUBE & DieselPower units.









terrabright.com.au WAS \$49 WAS \$59 WAS \$75



WAS \$49 39 LIGHT-48

WAS \$59 \$ 4.9 LIGHT-46 \$**59**



RECHARGEABLE SPOTLIGHT

30W LED. Run Time: 5 hours on high, 8 hours on low. USB charging with battery life indicator. High/low beam + strobe

RECHARGEABLE UTILITY LED FLASHLIGHT

1000 Lumens. Run Time: High 1.5hrs, Low 5.5hrs. USB charging cable with magnetic connection. Dimensions L 140mm x W 31mm

RECHARGEABLE HIGH POWERED FLASHLIGHT

2000 Lumens. Run Time: High 2.5hrs, Medium 4hrs, Low 6hrs. USB charging cable with magnetic connection. Dimensions L 165mm x W 40mm



600 AMP JUMPSTARTER

Suitable for starting petrol engines up to 4L, and diesel engines up to 3L. Lithium-ion battery. Wireless phone charger. Powerbank with 2 USB ports. LED torch with SOS strobe. Multi-connection cable. Smart jump clamps. Convenient carry case.



850 AMP JUMPSTARTER

Suitable for starting petrol engines up to 6L, and diesel engines up to 4L.12,000 mAh Lithium-ion battery. Wireless phone charger. Powerbank with 2 USB ports. LED torch with SOS strobe. Smart jump clamps. Convenient carry case.



MULTI-PURPOSE TYRE INFLATOR

Inflate tyres on cars, side-by-sides, motorcycles, sporting equipment & more. 90W compressor, 150psi max. pressure. Powerbank with 1 USB port. LED torch with SOS strobe. Multiple connectors for a range of inflating applications.





SILVAN AUSTRALIA Pty. Ltd. ABN 48 099 851 144

FREE CALL: 1300 745 826 FAX: 1800 745 826 info@silvanaust.com silvan.com.au

All items in this catalogue have been included in good faith on the basis that goods described were available at the time this catalogue was published. Failure of suppliers to deliver in accordance with samples, descriptions, or at all, or other unintentional causes may result in some lines being unavailable. Space may prevent some participating dealers from stocking all items. All brand names and product names used in this publication are trade names, registered trade marks, or pending trade marks of their respective owners.